

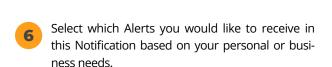
## **Notifications Setup**

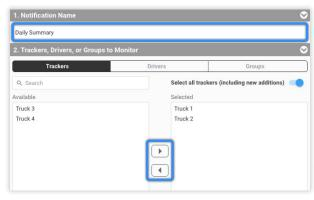
Linxup offers customized Notifications so you can be kept up to date on your vehicles even from far away!

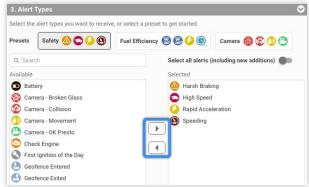
- Log in to your Customer Portal and from the Map page click 'Setup'.
- On the left menu bar select 'General Notifications'.
- Then, click 'ADD NOTIFICATION'.



- Enter a name for your notification.
- Choose which Trackers, Drivers, or Groups will be monitored for this notification. Use the arrows between the columns to make your selections.







- Choose the frequency and medium that you would like to receive the Notification.
  - Note: Daily and Hourly summaries are only available via email.
- 8 Click 'SAVE'.

